BONANZA WEALTH MANAGEMENT RESEARCH



05th March 2025

Mahindra & Mahindra - BUY

Investment Thesis

- Mahindra & Mahindra Limited (M&M) SUV volumes grew by 16% in Q3FY25 led by robust demand for the recently launched XUV3XO and steady demand trends for XUV700 and Scorpio models. Strong growth in XUV700 is also supported by attractive discounts offered by the company since Jul-24, as a demand slowdown was anticipated, aided by the reduction in chip procurement costs and cost reduction efforts using value engineering. Despite the reduction in prices of XUV700, M&M has posted strong volume growth while maintaining its EBIT margins at 9.7% sequentially. The company believes that its SUV segment will continue to thrive in the coming quarters and is aiming for growth in its SUV segment to be in the mid to high teens compared to the previous year in FY25.
- Domestic tractor industry volumes grew by 0.6% YoY in H1FY25 however the company expects industry to grow in double digits in H2FY25 on the back of 1) healthy reservoir levels, especially in southern and central regions, which bode well for the upcoming rabi season 2) Centre approved MSP hikes on key crops for season 2025-26 and 3) a favorable base. M&M has revised its guidance for the domestic tractor industry to 6-7% for FY25 from 5% earlier. During the festival season, management highlighted that M&M tractor volumes grew in double-digit led by positive farm sentiment. M&M's market share improved by 240bps YoY to 44.2% in Q3FY25.
- M&M plans to invest an overall capex of Rs. 37,000 crores over FY25E-27E in the standalone entity (M&M + MEAL + LMM). Out of the total capex of Rs. 37,000 crores, M&M will invest Rs. 27,000 crores in auto segment (Auto ICE - Rs. 14,000 crores, Auto EV (MEAL) - Rs. 12,000 crores and Investment - Rs. 1,000 crores) with 70-80% allocated for product development and balance towards capacity expansion. M&M will invest Rs. 5,000 crores to farm business and remaining Rs. 5,000 crores towards investment in growth gems. The 'growth gems' comprising 10 businesses, which include 3 listed entities -- Lifespace, Logistics and Holidays -- and seven unlisted entities

Financials

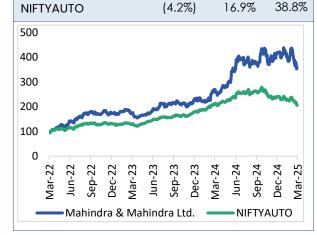
 M&M Q3FY25 standalone revenue grew to Rs. 305.4 bn up by 20.3% YoY / 10.8% QoQ with automotive / tractor sales volumes growing by 17% YoY / 20% YoY.

Stand. (Rs. Mn)	FY22	FY23	FY24	FY25E	FY26E
Revenue	5,77,869	8,49,603	9,90,977	11,35,234	13,36,170
EBITDA	70,275	1,04,424	1,31,454	1,66,689	1,94,536
EBITDA Margin (%)	12.2%	12.3%	13.3%	14.7%	14.6%
PAT	51,202	79,330	1,06,423	1,18,257	1,48,176
EPS (Rs.)	41.2	63.8	85.6	95.0	119.1
P/E (x)	66.2	42.8	31.9	28.7	22.9
RoE (%)	14.0%	19.5%	22.3%	20.8%	21.9%

CMP : Rs. 2,728.0 Target Price: Rs.3,441.0

Upside : 26.2%

Stop Loss : Rs.2,350.0 (Closing basis)							
Stock Data							
Market Cap (Rs. Mn)	3	3,92,347					
Market Cap (\$ Mn)		38,956					
Shares O/S (in Mn)		1,243.53					
Avg. Volume (3 mon		31,12,073					
52-Week Range (Rs.	3,27	71 / 1,789					
Shareholding Pattern							
Promoters		18.48%					
FIIs		38.92%					
Institutions		29.22%					
Others (incl. body co		13.38%					
Key Ratios							
Div Yield			0.77%				
TTM PE		28.37x					
ROE		22.3%					
TTM EPS (Rs.)		92.13/-					
Stock Performance							
Performance (%)	1M	6М	1Yr				
ABSOLUTE	(18.1%)	(5.0%)	36.0%				





- EBITDA in Q3FY25 came in at Rs. 43.5 bn up by 31.9% YoY / 10.0% QoQ with EBITDA margin at 14.2% up by 120bps YoY, led by improved product mix.
- Adjusted PAT grew by 19.0% YoY to Rs. 29.6 bn in Q3FY25, however, this growth was moderated by higher than anticipated tax and depreciation.
- Auto sales volumes by 16%. SUV market share increased by 200bps to 23%.
 LCV sales grew by 7%, and farm vehicle sales climbed by 20%, boosting market share by 240bps to 44.2%.

Key Business Highlights

- M&M is the flagship company of the Mahindra Group, focusing on the automotive and tractor sectors. It is the only OEM with a presence in nearly all segments and leads the market in LCVs, as well as being a key player in UVs and 3Ws. M&M also manufactures medium and heavy commercial vehicles (MHCV) and is present in the 2W space through its investment in Jawa. Additionally, it holds about 44% of the tractor market share.
- M&M has recently launched BE 6 and XEV 9E SUVs are shaking up the market with bold, wallet-friendly (aggressive) pricing that align closely with competition in the ICE segment. These models are available with 59 kWh and 79 kWh battery options, offering an ~420 km and ~525 km, respectively.
- With the launch of BE 6, the company is further augmenting the portfolio (XUV400) in mid-size segment and will rival the likes of Hyundai Creta, Maruti Grand Vitara and Tata Curvv.
- Management has also highlighted that channel inventory for M&M's PV segment is below 30 days at the end of October.
- M&M launched the Born Electric SUVs on the INGLO platform, which provides adaptability, customization, and weight optimization. MAIA acts as the vehicle's brain, managing advanced features like ADAS level 2+, multi-sensor fusion, secure 360, and auto park.
- Management has highlighted that international farm business is seeing some challenges as one of the key subsidiary situated in North America where the market has shrunk significantly. Although management expects this trend to reverse as interest rates comes down.
- M&M revised its farm business outlook to 6-7% in FY25 on the back of striong domestic demand, indicating the H2FY25 growth to be 15%. The revision was on account of healthy monsoon, rising reservoir levels and hike in MSPs.
- Management noted that the price reductions for XUV 700 stemmed from softening commodity prices and an improved product mix, without impacting margins.

Valuation

M&M's robust demand across its SUV and tractor segments—driven by innovative product launches, strategic pricing, and operational efficiencies—combined with a significant, innovation-focused investment plan, positions the company for sustainable growth and resilient margins. We are assigning BUY rating to Mahindra & Mahindra Ltd. (M&M) and value at 28.9x FY26E EPS of Rs.119.1 to arrive at target price of Rs. 3,441.00, an upside of ~26.2%.

Risk & Concern

- Uneven rainfall could impact M&M's farm business.
- Delayed launches may impact company's growth prospects.
- Untimely capex may negatively impact the company's operational efficiency and financial performance.
- Rising subcontracting cost may impact the company's operating margins negatively.

Graphs & Charts

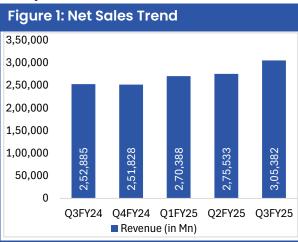


Figure 2: EBITDA & EBITDA Margin Trend

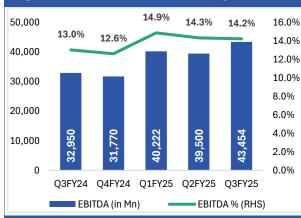


Figure 3: M&M Sales Volumes (in '000)

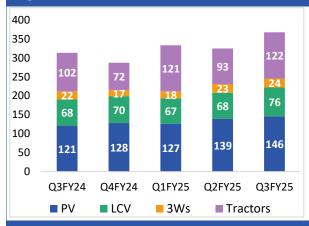
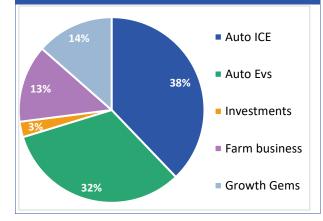


Figure 4: Capex Structure FY25-27E





Name Designation

Jainam Doshi Research Analyst

Disclosure: M/s. Bonanza Portfolio Ltd here by declares that views expressed in this report accurately reflect view point with subject to companies/securities. M/s. Bonanza Portfolio Ltd has taken reasonable care to achieve and maintain independence and objectivity in making any recommendations. The Analysts engaged in preparation of this Report or his/her relative: - (a) do not have any financial interests in the subject company mentioned in this Report; (b) do not own 1% or more of the equity securities of the subject company mentioned in the report as of the last day of the month preceding the publication of the research report; (c) do not have any material conflict of interest at the time of publication of the Report. The Analysts engaged in preparation of this Report:- (a) have not received any compensation from the subject company in the past twelve months; (b) have not managed or co-managed public offering of securities for the subject company in the past twelve months; (d) have not received any compensation for products or services other than investment banking or merchant banking or brokerage services from the subject company in the past twelve months; (e) has not received any compensation or other benefits from the subject company or third party in connection with the Report; (f) has not served as an officer, director or employee of the subject company; (g) is not engaged in market making activity for the subject company.

M/s. Bonanza Portfolio Ltd is a registered Research Analyst under the regulation of SEBI, the year 2014. The Regn No. INH100001666 and research analyst engaged in preparing reports is qualified as per the regulation's provision.

Disclaimer: This research report has been published by M/s. Bonanza portfolio Ltd and is meant solely for use by the recipient and is not for circulation. This document is for information purposes only and information / opinions / views are not meant to serve as a professional investment guide for the readers. Reasonable care has been taken to ensure that information given at the time believed to be fair and correct and opinions based thereupon are reasonable, due to the nature of research it cannot be warranted or represented that it is accurate or complete and it should not be relied upon as such. If this report is inadvertently send or has reached to any individual, same may be ignored and brought to the attention of the sender. Preparation of this research report does not constitute a personal recommendation or take into account the particular investment objectives, financial situations, or needs of individual clients. Past performance is not a guide for future performance. This Report has been prepared on the basis of publicly available information, internally developed data and other sources believed by Bonanza portfolio Ltd to be reliable. This report should not be taken as the only base for any market transaction; however this data is representation of one of the support document among other market risk criterion. The market participant can have an idea of risk involved to use this information as the only source for any market related activity. The distribution of this report in definite jurisdictions may be restricted by law, and persons in whose custody this report comes, should observe, any such restrictions. The revelation of interest statements integrated in this analysis are provided exclusively to improve & enhance the transparency and should not be treated as endorsement of the views expressed in the analysis. The price and value of the investments referred to in this report and the income from them may go down as well as up. Bonanza portfolio Ltd or its directors, employees, affiliates or representatives do not assume any responsibility for, or warrant the accuracy, completeness, adequacy and reliability of such information / opinions / views. While due care has been taken to ensure that the disclosures and opinions given are fair and reasonable, none of the directors, employees, affiliates or representatives of M/s. Bonanza portfolio Ltd shall be liable. Research report may differ between M/s. Bonanza portfolio Ltd RAs and other companies on account of differences in, personal judgment and difference in time horizons for which recommendations are made. Research entity has not been engaged in market making activity for the subject company. Research analyst has not served as an officer, director or employee of the subject company. Research analyst have not received any compensation/benefits from the Subject Company or third party in connection with the research report.

M/s. Bonanza Portfolio Ltd at Bonanza House, Plot No. M-2, Cama Industrial Estate. Walbhat Road, Goregaon (E), Mumbai – 400063

Web site: https://www.bonanzaonline.com

Research Analyst Regn No. INH100001666

SEBI Regn. No.: INZ000212137

BSE /NSE/MCX : |CASH| DERIVATIVE| CURRENCY DERIVATIVE | COMMODITY SEGMENT|

| CDSL: | 120 33500 | NSDL: | IN 301477 || PMS: INP 000000985 | AMFI: ARN -0186